London Climate Action Week

What do Londoners think about climate change? Highlights from polling by London Councils

Thursday 17th November 2020



Background

In November 2019, LEDNet and the Transport and Environment Committee (TEC) issued a Joint Statement on Climate Change, establishing seven climate change programmes:

#1 Retrofit London

- #2 Low-carbon development
- #3 Halve petrol and diesel road journeys
- #4 Renewable power for London
- #5 Reduce consumption emissions
- #6 Build the green economy
- #7 Creating a resilient and green London



The polling examined...

- Londoners' levels of concern, impact from, and motivation to take action on climate change
- Who Londoners feel is **responsible** to take action
- Londoners' understanding of climate change impacts and where they get their information from
- What Londoners are currently doing
- What Londoners' would potentially do and the barriers they face



KEY MESSAGE 1:

LONDONERS ARE CONCERNED ABOUT, IMPACTED BY, AND MOTIVATED TO TAKE ACTION ON CLIMATE CHANGE



82% of Londoners say they are concerned about climate change

Q003. How concerned are you about climate change? Base: All Londoners 16+ (n=1006)

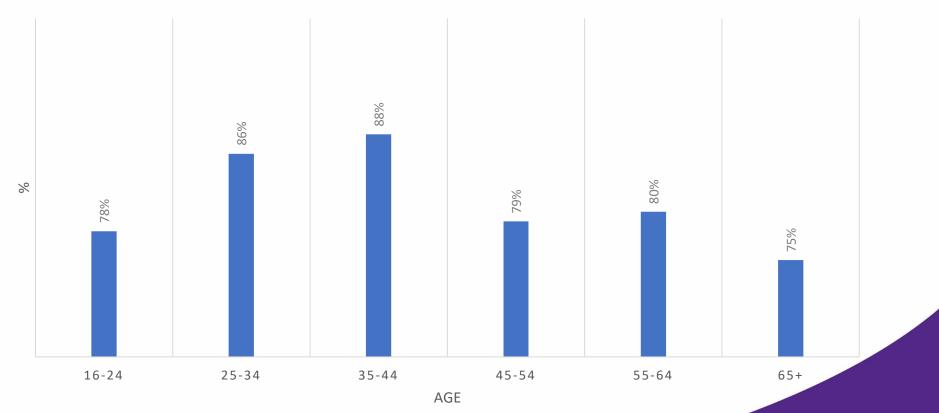
85% of women say they are concerned about climate change, compared to 80% of men



Q003. How concerned are you about climate change? Base: All Londoners 16+ (n=1000)

CONCERNED ABOUT CLIMATE CHANGE

Londoners concerned about climate change by age



Q003. How concerned are you about climate change? Base: All Londoners 16+ (n=1005)



CONCERNED ABOUT CLIMATE CHANGE

- There is a **social gap** with 87% of ABC1s concerned as compared to 76% of C2DEs.
- Inner London (85%) is more likely to be concerned than Outer London (80%)
- There are **no statistically significant differences in concern** between those working and non-working, parents and nonparents, and white and BAME **with at least 79%** of those groups saying they are concerned about climate change.

57% of Londoners say their concern about climate change has increased over the last year



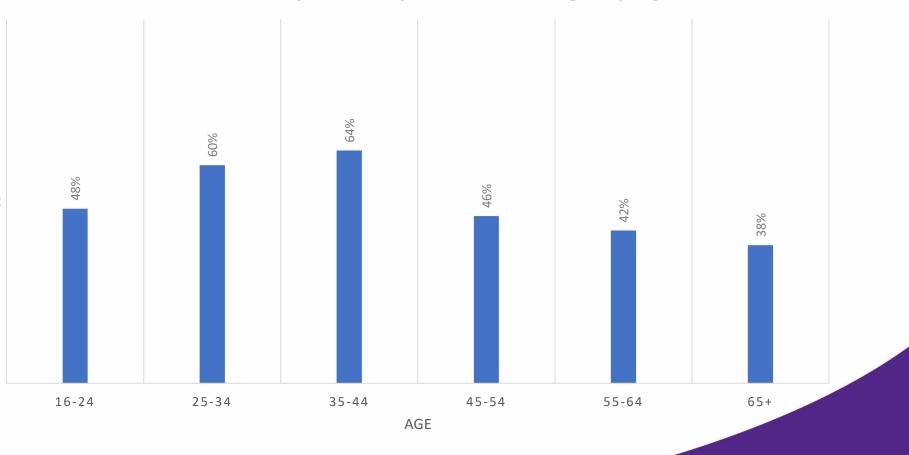
Q004. Has your level of concern over climate change changed in the last 12 months? Base: All Londoners 16+ (n=1006)

52% of Londoners feel their day-to-day life in London has been impacted by the changing climate



Q019. Do you feel your day-to-day life in London has been impacted by the changing climate, for example in terms of heatwaves or flooding? Base: All Londoners 16+ (n=1006)

IMPACTED BY CLIMATE CHANGE

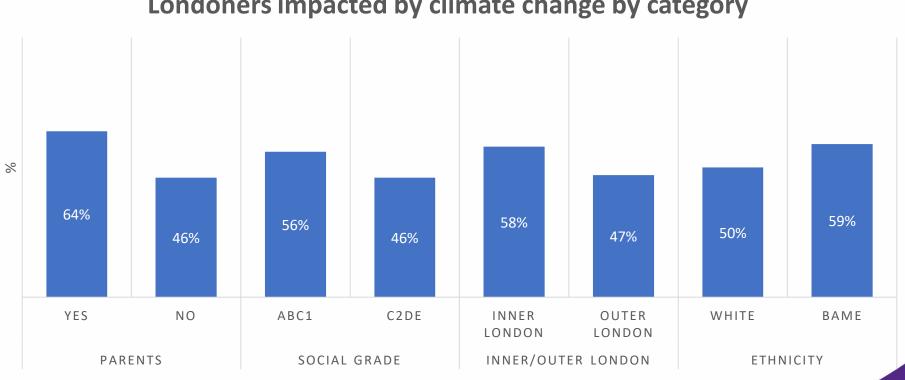


Londoners impacted by climate change by age

Q019. Do you feel your day-to-day life in London has been impacted by the changing climate, for example in terms of heatwaves or flooding? Base: All Londoners 16+ (n=1006)



IMPACTED BY CLIMATE CHANGE



Londoners impacted by climate change by category

Q019. Do you feel your day-to-day life in London has been impacted by the changing climate, for example in terms of heatwaves or flooding? Base: All Londoners 16+ (n=1006)



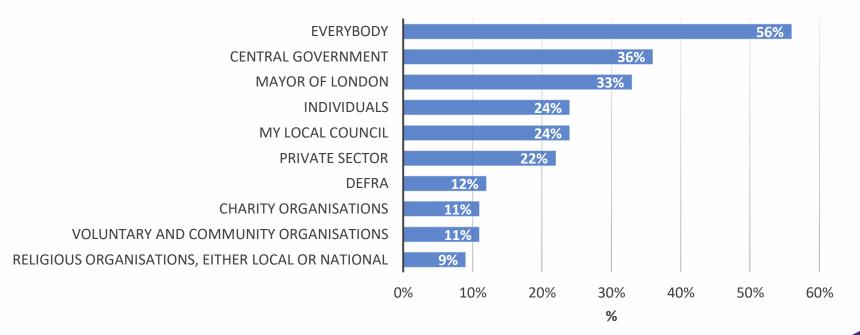
87% of Londoners say they are motivated to help prevent climate change



Q005. How motivated are you to help prevent climate change? Base: All Londoners 16+ (n=1006)

MOTIVATED TO TAKE ACTION ON CLIMATE CHANGE

Londoners' opinions on whose responsibility climate change is



Q020. Who do you think is responsible for preventing and adapting to climate change in London? Base: All Londoners 16+ (n=1006)



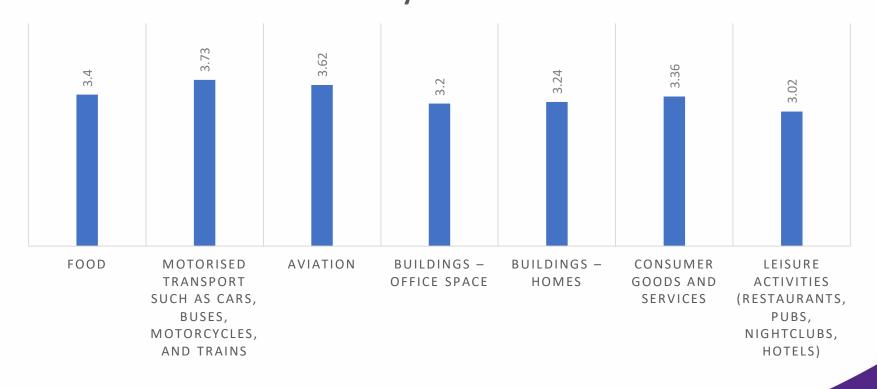
KEY MESSAGE 2:

LONDONERS HAVE A LIMITED UNDERSTANDING OF THE DIFFERENT SECTORAL IMPACTS



UNDERSTANDING OF SECTORAL IMPACTS

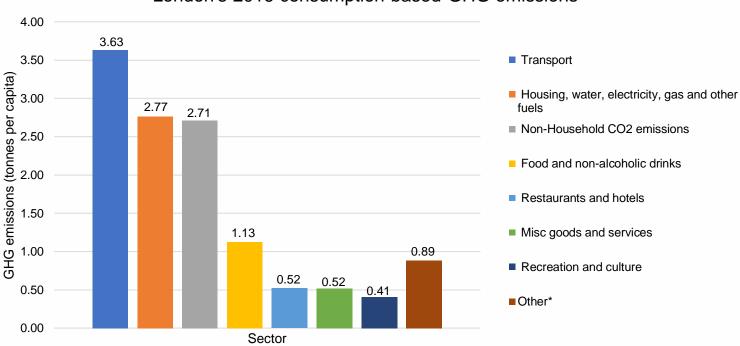
Londoners' opinions on contribution to climate change by sector



Q010. On a scale of 1 to 5, with 5 being a very large contribution and 1 being no contribution, how much of a contribution to climate change do you think the following sectors make? Base: All Londoners 16+ (n=1006)



UNDERSTANDING OF SECTORAL IMPACTS



London's 2016 consumption-based GHG emissions

Source: Owen and Barrett, 2020. "Consumption based Greenhouse Gas Emissions for London (2001 - 2016)". University of Leeds.

https://www.london.gov.uk/sites/default/files/final_report_- consumption_ghg_accounts_for_london_-_for_publication.pdf

*Furnishings, household equipment and routine household maintenance, Clothing and Footwear, Health, Communications, Education, Alcoholic beverages and tobacco.

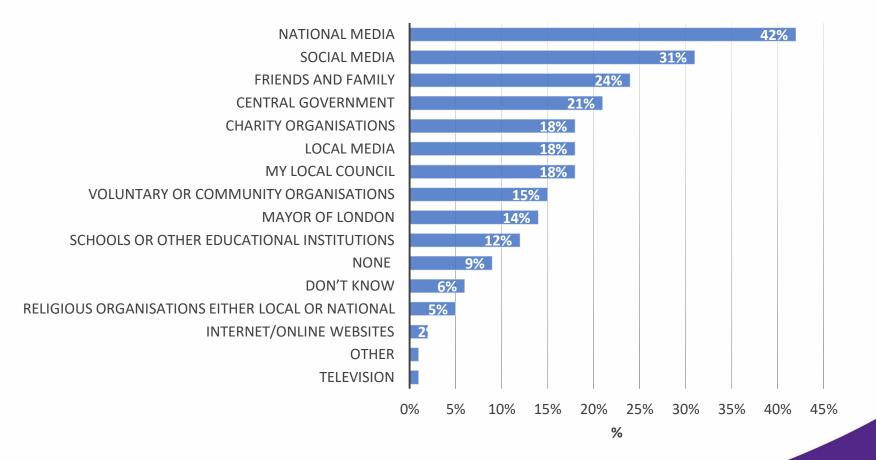


KEY MESSAGE 3

DIFFERENT GROUPS OF LONDONERS GET THEIR INFORMATION ON CLIMATE CHANGE FROM DIFFERENT SOURCES



SOURCES OF INFORMATION ON HOW TO HELP STOP CLIMATE CHANGE



Q009. From whom or where do you find information about how to help stop climate change? Base: All Londoners 16+ (n=1006)



SOURCES OF INFORMATION ON HOW TO HELP STOP CLIMATE CHANGE

- There is a **generation gap** between the use of national and social media.
- The majority (50%) of **16 24 year olds** stated they find information on social media, as compared to 8% of over 65s.
- The majority 55 64 year olds and over 65s (59% and 55%) receive information from the national media, as compared to 23% of 16 24 year olds
- Social media is more likely to be used as a source of information by women (35%) rather than men (27%) and those living in inner London (38%) rather than outer London (26%).
- 16 24 year olds are twice as likely to get information from friends and family (34%) as the over 65s (15%)

Q009. From whom or where do you find information about how to help stop climate change? Base: All Londoners 16+ (n=1006)



KEY MESSAGE 4:

LONDONERS ARE ALREADY STEPPING UP AND ADOPTING CLIMATE FRIENDLY BEHAVIOUR



59% of Londoners say concerns about climate change affect their day-to-day decisions



Q007. How much does climate change affect your decision-making in your day-to-day life? Base: All Londoners 16+ (n=1006)

46% of Londoners say they are considering the effects on our climate when making day-to-day purchases



Q008. In what types of decisions is climate change a factor for you? Base: All Londoners 16+ (n=1006)

45% of Londoners say they are reducing electricity usage at home

Q011. In order to prevent climate change, scientists have said that the general public would need to change their behaviour alongside government and private sector action. Please indicate which options you are doing currently and which you would consider doing in the future to help prevent climate change. Base: All Londoners 16+ (n=1006)

a

LONDON COUNCILS

(A)

37% of Londoners say they are walking and cycling more when travelling privately



Q011. In order to prevent climate change, scientists have said that the general public would need to change their behaviour alongside government and private sector action. Please indicate which options you are doing currently and which you would consider doing in the future to help prevent climate change. Base: All Londoners 16+ (n=1006)

34% of Londoners say they are going meat free once a week



Q011. In order to prevent climate change, scientists have said that the general public would need to change their behaviour alongside government and private sector action. Please indicate which options you are doing currently and which you would consider doing in the future to help prevent climate change. Base: All Londoners 16+ (n=1006)

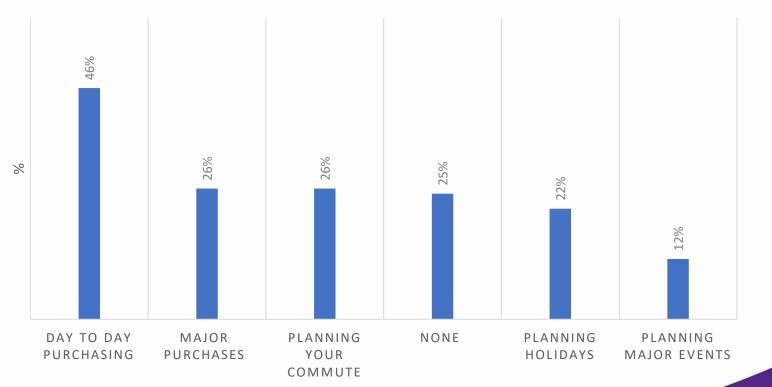
Around 10% say they have taken up high-impact behaviours, such as giving up flying, choosing a vegan diet or installing solar panels

Q011. In order to prevent climate change, scientists have said that the general public would need to change their behaviour alongside government and private sector action. Please indicate which options you are doing currently and which you would consider doing in the future to help prevent climate change. Base: All Londoners 16+ (n=1006)

LONDON COUNCILS

CLIMATE IS LESS LIKELY TO BE CONSIDERED IN HIGH IMPACT AREAS

Londoners opinions on when climate change impacts their decisions



Q008. In what types of decisions is climate change a factor for you? Base: All Londoners 16+ (n=1006)



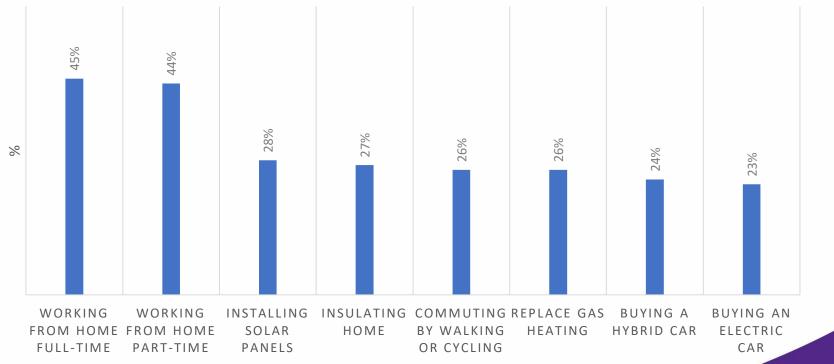
KEY MESSAGE 5:

LONDONERS ARE WILLING TO GO FURTHER BUT WILL NEED SUPPORT TO DO SO



LACK OF AVAILABILITY OR COST ARE KEY BARRIERS TO HIGH IMPACT BEHAVIOUR

Percentage of Londoners citing availability in taking up these options

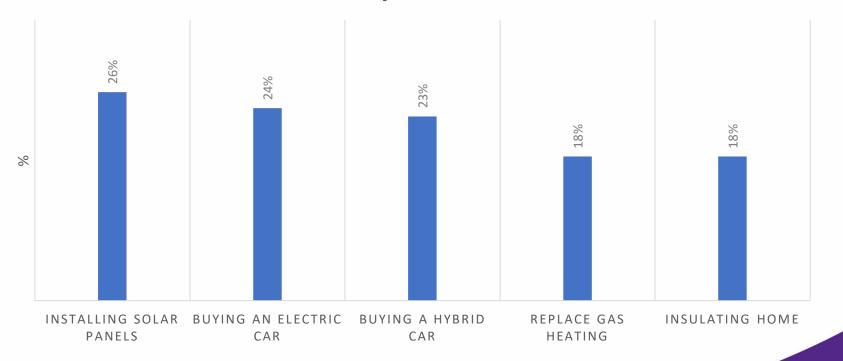


Q012. What is the main barrier to you doing this? Base: All possible rejectors Working from home full-time (n=554); Working from home part-time (n=499); Commuting by walking or cycling (n=468); Installing solar panels (n=640); Insulating home (n=433); Replace gas heating (n=638); Buying a hybrid car (n= 620); Buying an electric car (n=626)

LONDON

LACK OF AVAILABILITY OR COST ARE KEY BARRIERS TO HIGH IMPACT BEHAVIOUR

Percentage of Londoners citing cost in taking up these options



Q012. What is the main barrier to you doing this? Base: All possible rejectors Installing solar panels (n=640); Insulating home (n=433); Replace gas heating (n=638); Buying a hybrid car (n= 620); Buying an electric car (n=626)



Key Takeaways

- Londoners are concerned and motivated to take action across all groups.
- London needs to be an **enabling and inclusive environment** for sustainability.
- **Different approaches** will be needed for London's diverse communities.
- The results from this survey will feed into the action plans being developed under the climate change programmes



Polling Methodology

- This study was conducted in London via OnLineBus, an Internet omnibus survey run by Research Express which is part of Kantar UK Ltd.
- Sample size a sample of 1,006 London adults 16+ were interviewed.
- Interviewing Interviewing was conducted by online selfcompletion from 15th - 19th October 2020 (Week 42).
- Weighting The sample has been weighted to represent the adult population of London 16+.
- Low Bases Where unweighted base figures are less than 100, data should be treated cautiously, as large margins of error are possible

